STYLO 8K01MB-0573



24V SWING GATE KIT FOR A SINGLE GATE

Up to 100kg @ 1.8m or up to 150kg @ 0.8m



Code	Description	Quantity	
001 STYLO-ME	Irreversible gearmotor with encoder for swing gates measuring up to 1.8 m in length per leaf.	1	1
001 STYLO-BS	Articulated drive arm.	2	6
ZLX24S	Multifunctional control panel, with 230 V AC power supply, for 24 V double-leaf gates, with programming and graphical signaling display, self-diagnosis of safety devices, Adaptive Speed & Torque Technology, CXN BUS, 4 safety inputs and storage for up to 1000 users.	1	
001 AF43S	Plug-in radio-frequency control card	1	
806TS-0270	TOP44RBN - Four-channel 433.92 MHz rolling code transmitter. 4,294,967,896 combinations.	2	
001 TOP-A433N	Tuned Antenna.	1	*
806TF-0100	Pair of surface mounted synchronised infra-red beam BUS photocells.	1	

STYLO-ME

Gate leaves of up to 1,8 m





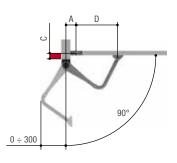
An ideal solution for applying to smaller sized posts

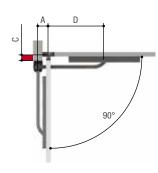
- Movement controlled by the encoder.
- Compliance tested to meet UK standards.
- For installing on gates with minimum width, starting from 8 cm, posts; even up against a wall or fence, thanks to the straightarm option.
- Can operate in emergency mode during power outages.
- Reliable and sturdy even if smaller in size, thanks to its irreversible system.
- Custom-key release system.
 Also available in the reversible version.

Dimensions (mm)









Application dimensions (mm)

ARTICULATED ARM		STYLO-BS	
LEAF OPENING (°)	А	D	C Max.
90	90	450	0
90	90	450	180
90	130	450	180
120	170	450	0

STRAIGHT ARM		STYLO-BD	
LEAF OPENING (°)	Α	D	C Max.
90	90	400	200
90	230	300	180
135	230	300	0

Operational limits

MODEL		STYLO-ME	
Max. width of leaf (m)	1,8	1,2	0,8
Max. weight of leaf (kg)	100	125	150
Max. leaf opening (°)	120 (with STYLO-BS arm) - 135 (with STYLO-BD arm)		

Technical characteristics

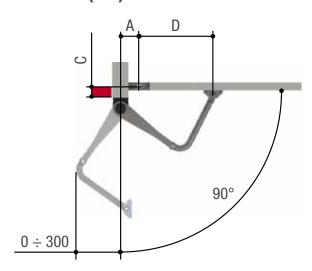
i Guillivai viiai avigi istivs		
MODELS	STYL0-ME	
Protection rating (IP)	54	
Power supply to motor (V)	24 DC	
Absorption (A)	5 Max.	
Power (W)	48	
Maneuvering time at 90° (s)	ADJUSTABLE	
Duty/cycle (%)	HEAVY-DUTY SERVICE	
Torque (Nm)	100	
Operating temperature (°C)	-20 ÷ +55	

Articulated drive arm

• Suitable for Stylo-ME and Stylo-RME.



Dimensions (mm)



Application dimensions (mm)

ARTICULATED ARM		STYLO-BS	
LEAF OPENING (°)	A	D	C Max.
90	90	450	0
90	90	450	180
90	130	450	180
120	170	450	0



Control panel

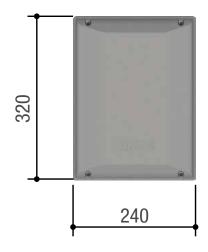




Control panel for 24V gearmotors

Multifunction control panel for swing gates with two leaves.
 Graphic programming display and signalling and self-diagnostics using safety devices.

Dimensions (mm)





FUNCTIONS

TONUTIONS	
MODEL	801QA-0060
Settable safety inputs	4
CNX BUS inputs	YES
Output B1 - B2	YES
RIO System 2.0	YES
CAME KEY and Gateway slot	YES
Adaptive Speed and Torque Technology	YES
Virtual Encoder management	YES
Users number	1000
Clock module	YES
PCB plastic cover	YES

TECHNICAL FEATURES

MODEL	801QA-0060
Protection rating (IP)	54
Power supply (V - 50/60 Hz)	230 AC
Operating temperature (°C)	-20 ÷ +55
RAL color	7024
Cabinet material	ABS

• 24 V DC

ACCESSORIES

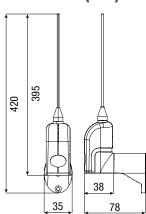
TOPA433N



Tuned Antenna for 433.92Mhz



Dimensions (mm)



Operational limits

Radio signal frequency (Mhz)

MODELS	TA433N	
Max. range of radio (m)	50 ÷ 150	
Technical characteristics		
MODELS		

AF43S















- Dip-switches for code and function selection
- Function enabling button
- Red signalling LED
- Green signalling LED
- Backup board
- Plug-in connector on receivers

Technical characteristics

MODELS	AF43S
Power supply (V±10%)	5
Current draw (mA)	5.5
Encoding type	ASK
Operating temperature (°C)	-20 to +55
Sensitivity (dBm)	-107

TOP44RBN



433.92Mhz







Rolling code 433.92 radio control



- Self-learning from transmitter to transmitter.
- Self-learning from TOP, TAM and TWIN series radio controls.
- More secure thanks to the dynamic code for the rolling code version.
- It can be configured remotely via gateway or locally via CAME KEY.

DLX BUS



Photocells





- Control the gate's area of movement
- It can synchronize up to eight pairs of photocells, with no disturbances, plus no wiring required between the transmitter and the receiver.
- Adjustment of the infrared beam range from 10 to 30 meters.
- Filter function to prevent false detections due to bad weather or direct sunlight.
- · Settable contact output so the photocell can double as a control device.
- Alignment function between transmitter and receiver.

Dimensions (mm)



Operational limits

MODELS	806TS-0270
Max. range of radio (m)	50 ÷ 150

Technical characteristics

MODELS	806TS-0270
Combinations	4.294.967.896
Radio signal frequency (Mhz)	433,92
Operating temperature (°C)	-20 ÷ +55
Material	POLYCARBONATE

Operational limits

Dimensions (mm)

MODELS	806TF-0100
Max. range of radio (m)	30

Tooknical characteristics

recillical characteristics	
MODELS	806TF-0100
Protection rating (IP)	54
Power supply (V)	CXN BUS
Absorption	-
Max. rating of 24 V (A) relay contacts	-
Operating temperature (°C)	-20 ÷ +55
Material	ABS – ALUMINIUM