FROG-AE 8K01MI-0505



230V SWING GATE KIT FOR A PAIR OF GATES

Up to 400kg @ 3.5m or up to 800kg @ 2m per leaf



Code	Description	Quantity
001 FROG-AE	Irreversible gearmotor for swing gates of up to 3.5 m per leaf, with built in adjustable opening and closing stops.	2
001 FROG-CFN	Foundation box in steel with cataphoresis treatment, complete with unlocking lever, fixing bracket to the gate and screw for adjusting the limit switch point in opening	2
002 ZM3EZ	Multifunction control panel for swing gates with two leaves, graphic alerts display, testing of safety circuits for CAT 2 safety products and on-board radio programming.	1
001 A4364	Release device with lever key.	2
001 AF43S	Plug-in radio-frequency control card	1
806TS-0250	TTS44RKS - Four-channel 433.92 MHz rolling code transmitter. 4,294,967,896 combinations.	2
001 TOP-A433N	Tuned Antenna.	1
806TF-0080	Pair of surface mounted synchronised infra-red beam photocells.	1

















FROG-AE

Gate leaves of up to 1.8 m

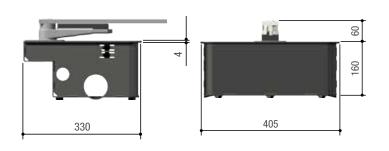




Below-ground solution suitable for fitting to gates in single homes and apartment buildings.

- The invisible solution to power your gate.
- High degree of protection against weathering (IP67).
- System automatically resets after the gate is manually released.
- Can open up to 180° (with the FL-180 accessory).
 FROG-AE and FROG-A24E with encoder technology, tested in compliance with current regulatory standards.
- Special steel foundation box with rustproof coating. Adjustable built-in leaf stops.

Dimensions (mm)





Operational limits

MODEL	FROG-AE			
Max. width of leaf (m)	*3,5	*2,5	2	-
Max. weight of leaf (kg)	400	600	800	-
NOTES: * We suggest fitting an electric loc	k onto the gate leaf.			

Technical characteristics

recillical characteristics		
MODELS	FROG-AE	
Protection rating (IP)	67	
Power supply (V - 50/60 Hz)	230 AC	
Power supply to motor (V)	230 AC 50/60 Hz	
Absorption (A)	1,9	
Power (W)	200	
Maneuvering time at 90° (s)	18	
Duty/cycle (%)	30	
Torque (Nm)	320	
Operating temperature (°C)	-20 ÷ +55	
Motor's heat protection (°C)	150	

FROG-CFN

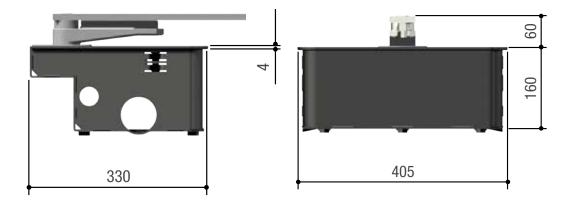
Foundation box



Foundation box in steel with cataphoresis treatment

 Complete with unlocking lever, fixing bracket to the gate and screw for adjusting the limit switch point in opening

Dimensions (mm)



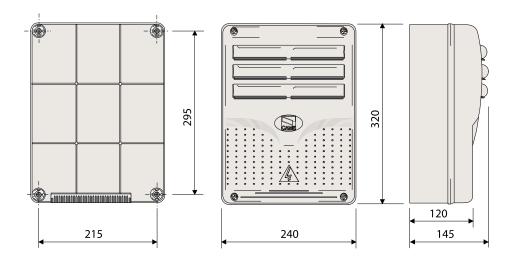




Control panel for 230V gearmotors

 Multi-feature control panel for swing gates, with manageable limit-switches and slow-down speed adjusting.

Dimensions (mm)



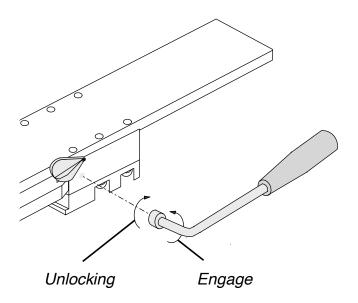
Technical characteristics

MODEL	ZM3EZ
Power supply (V - 50/60 Hz)	230 AC
Motor power supply (V)	230 AC
Standby consumption (W)	4,7
Standby consumption with the RGP1 (W) module	0,75
Power (W)	750
Colour	RAL 7040
Operating temperature (°C)	-20 ÷ +55
Protection rating (IP)	54
Insulation class	



Mechanical release device with lever key for Frog motor.

- Unlocking mechanism Release device lever key
- 4 M8 x 35 cheese headed hexagonal socket screws
- 4 safety lock washer



ACCESSORIES

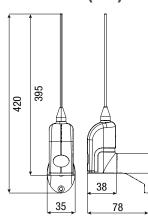
TOPA433N



Tuned Antenna for 433.92Mhz



Dimensions (mm)



Operational limits

Radio signal frequency (Mhz)

MODELS	TA433N	
Max. range of radio (m)	50 ÷ 150	
Technical characteristics		
MODELS	TA 422N	

AF43S















- Dip-switches for code and function selection
- Function enabling button
- Red signalling LED
- Green signalling LED
- Backup board
- Plug-in connector on receivers

Technical characteristics

MODELS	AF43S
Power supply (V±10%)	5
Current draw (mA)	5.5
Encoding type	ASK
Operating temperature (°C)	-20 to +55
Sensitivity (dBm)	-107

TTS44RKS

Rolling code 433.92 radio control



433.92Mhz








Photocells





- Self-learning from TOP, TAM and TWIN series radio controls.
- Removable battery compartment for easy replacement.
- It can be configured remotely via gateway or locally via CAME KEY.

Dimensions (mm)



- Control the gate's area of movement
- It can synchronize up to eight pairs of photocells, with no disturbances, plus no wiring required between the transmitter and the receiver.
- Adjustment of the infrared beam range from 10 to 30 meters.
- Filter function to prevent false detections due to bad weather or direct sunlight.
- Settable contact output so the photocell can double as a control device.
- Alignment function between transmitter and receiver.

Operational limits

Dimensions (mm)

MODELS	806TS-0250
Max. range of radio (m)	50 ÷ 150

Technical characteristics

MODELS	806TS-0250
Combinations	4.294.967.896
Radio signal frequency (Mhz)	433,92
Operating temperature (°C)	-20 ÷ +55
Material	POLYCARBONATE - ZAMAK

Operational limits

MODELS	806TF-0080
Max. range of radio (m)	30

Technical characteristics

recillical characteristics	
MODELS	806TF-0080
Protection rating (IP)	54
Power supply (V)	12 - 24 AC - DC
Absorption	40
Max. rating of 24 V (A) relay contacts	0,5
Operating temperature (°C)	-20 ÷ +55
Material	ABS – ALUMINIUM